

PAINT PACKAGES





YOU WANT PEACE OF MIND

That's why we offer our exclusive 2-year Co-Pilot Warranty, the industry's best and most comprehensive warranty program.

SEISMIC® TOY HAULERS BY JAYCO®

REINVERS HELL RESEARCH REINVERS REINVER

Toy haulers, you've seen them. Property of the extreme enthusiast. But who says you have to be extreme to play with the best toys? Get ready for the Jayco Seismic — the toy hauler that redefines the category — and the people who own it. Boasting an ambitious list of extraordinary features, including four optional paint schemes, the Jayco Seismic is designed for more than just the typical off-roading enthusiast. It's designed for you, packed with everything you would expect in a traditional fifth wheel, but in a design that transforms the toy hauler landscape.



WITH YOUR PURCHASE

Every Jayco RV undergoes rigorous quality control testing before it leaves the factory, so you can be confident your new Jayco will continue to provide the ultimate in reliability for years to come.



TO LEARN MORE ABOUT OUR QUALITY CONTROL TESTING, SCAN HERE WITH YOUR SMARTPHONE.











interior details



AMAMANANA

SILENT GLIDE DAY/NIGHT SHADES

TOE-KICK CABINET LIGHTING

CONSTRUCTION

At Jayco, we've built a reputation for superior construction and quality craftsmanship. We pride ourselves on always using top-quality materials and innovative manufacturing techniques. That commitment has led to our latest construction advancement, the all-new exclusive Magnum Roof System, 50 percent stronger than other roofs in the industry, built to outlast everything but your memories.



OUR NEW ROOF FEATURES ...

- 1 4 1/2" crowned wood trusses: Uses 2"x 2" vertical studs to maximize load capacity, while oversized nail plates provide a tighter design
- 2 3/8" roof decking, screwed down at every seam: More durable than typical stapled construction, provides fully walkable roof
- 3 Residential attic-style insulation: Maintains interior temperatures while allowing for room to run wiring, reducing risky electrical shorts
- 4 One-piece, sidewall-wrapped Alpha Ply material: Provides leak protection



INTERIOR DÉCOR CHOICES

ECLIPSE



STONE



CANYON



PRALINE



WALL CONSTRUCTION

- 5 Vacuum-bonded layers: Involves 15-18 minutes of 144 tons of pressure to ensure a stronger bond
- 6 Smooth high-gloss fiberglass exterior: Withstands travel—and Mother Nature, too
- 7 Welded aluminum frames with metal backers: Creates long-lasting durability
- Innovative contoured front cap: Protects unit's most vulnerable areas, while making Seismic more aerodynamic

FLOOR CONSTRUCTION

- 9 5/8" tongue-and-groove plywood deck on 2" x 3" aluminum floor joists: More moisture resistant, plywood holds up to the elements
- 10 Floor radiant foil and residential insulation: Keeps heat in and cold out with an impressive R-25 insulation value
- 11 Poly Flex covering and an enclosed, heated underbelly: Increases aerodynamics while protecting the undertanks





THE JAYCO ECOADVANTAGE IS OUR COMPANY'S COMMITMENT TO PROTECTING THE ENVIRONMENT.

Scan this QR code with your smartphone to watch a video about our efforts and the impact we're having on our world.

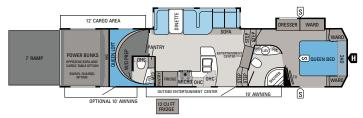
								GRUSS				
SPECIFICATIONS		EXT.	EXT. HT.				VEHICLE	CARGO	FRESH WATER			
			HT.	WITH OPT.		UNLOADED	DRY	WT.	CARRYING	CAPACITY (GAL.)	GRAY	TOILET/BLACK
	EXT.	EXT.	WITH	BEDROOM	INT.	VEHICLE	HITCH	RATING	CAPACITY	(WITH WATER	WASTEWATER	WASTEWATER
FLOORPLAN	LGTH.	WDTH.	A/C	A/C	HT.	WT. (LBS.)	WT. (LBS.)	(LBS.)	(LBS.)	HEATER)	CAPACITY (GAL.)	CAPACITY (GAL.)
3210	37'	102"	161"	161"	103"	11,990	2,795	16,500	4,510	148	87	50
3712	42' 4"	102"	159"	159"	103"	13,835	2,950	19,000	5,165	148	122.5	85.5
3812	43' 2"	102"	159"	159"	103"	15,405	3,520	19,000	3,595	148	122.5	82.6
3902	TBD	102"	TBD	TBD	103"	TBD	TBD	TBD	TBD	148	87	50
3912	44' 2"	102"	159"	159"	103"	14,160	3,245	19,000	4,840	148	122.5	82.6
3914	44' 2"	102"	159"	159"	103"	14,405	3,340	19,000	4,595	148	87	50

full-profile FLOORPLANS



SEISMIC FULL-PROFILE | 3210

Ext. Lgth: 37' Ext. Ht: 161" Unloaded Wt (lbs.): 11,990 Sleeps: 7-8



SEISMIC FULL-PROFILE | 3712

Ext. Lgth: 42' 4" Ext. Ht: 159" Unloaded Wt (lbs.): 13,835 Sleeps: 9-11



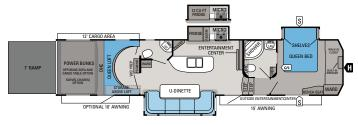
SEISMIC FULL-PROFILE | 3812

Ext. Lgth: 43' 2" Ext. Ht: 159" Unloaded Wt (lbs.): 15,405 Sleeps: 8-10



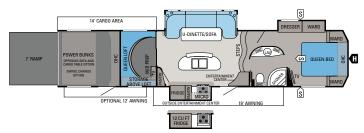
SEISMIC FULL-PROFILE | 3902

Ext. Lgth: TBD Ext. Ht: TBD Unloaded Wt (lbs.): TBD Sleeps: 7-8



SEISMIC FULL-PROFILE | 3912

Ext. Lgth: 44' 2" Ext. Ht: 159" Unloaded Wt (lbs.): 14,160 Sleeps: 8-10



SEISMIC FULL-PROFILE | 3914

Ext. Lgth: 44' 2" Ext. Ht: 159" Unloaded Wt (lbs.): 14,405 Sleeps: 8-10

STANDARDS & OPTIONS

STANDARD EXTERIOR EQUIPMENT

High-gloss fiberglass sidewalls 3/8" wood roof decking on 5" crowned wood truss rafters (R-30)

5/8" tongue-and-groove plywood main floor decking

12" I-Class cambered structural-steel I-beam frame

Heat reflective foil insulation in living area, bedroom, slideout floors

One-piece seamless roof membrane

16" radial tires and spare tire with carrier 8-lug polished aluminum wheels

F-7 Luhe axles

MOR/ryde CRE 3000 rubber axle equalizer Dexter Nev-R-Adjust brakes

Pin box, long

30" x 72" radius-cornered entrance door with step light, oversized window and Epad touch-pad gas-strut door locks

Marine-grade exterior speakers (2)

12V electric patio awning

Hand-held remote for awning, slideouts, jacks and patio lights with remote located in Command Center

Stor-Galore basement storage Slam-latch lockable baggage doors, insulated and radius-cornered

Integrated LED front cap docking light Electric-powered front jacks

Uni-Dock utility center, heated and enclosed 5,500-watt generator with

auto-changeover switch

Double 30-lb. propane bottles with regulator with additional (1) 30-lb. tank storage Battery compartment and disconnect switch for two batteries

30-gal. fuel station, dual, with command center gauge

12-gal. gas/electric DSI water heater with auto-ignition

148-gal. fresh water capacity

Black holding tank sprayer and sewer hose compartment

Water system winterization kit

Outside shower

Electric-powered rear stabilizer jacks (2) Black folding roof ladder

Security lights (2)

LED taillights

STANDARD INTERIOR EQUIPMENT

Residential-style pre-drilled and screwed cabinet construction with hidden hinges Ball bearing drawer guides, 100-lb. capacity with full-drawer extension

Below-countertop trash receptacle Deep storage drawers under booth dinette High-gloss, solid-surface countertops with undermount stainless-steel sink with sink covers (2)

Brushed nickel faucet with pull-out sprayer 3-burner range with 9,000-BTU SuperBurner, piezo igniter and bi-fold metal cover

Mirror feature behind stove

8 cu. ft. flush-mount, double-door refrigerator with high-gloss black inserts 24" microwave oven with carousel

Oversized 21" oven

Water heater bypass system

Water purification system

40,000-BTU furnace, auto-ignition and black digital thermostat

Island/bar area long-stem pendent lights (select models) Toe-kick kitchen accent lighting

cable and satellite prep

15,000-BTU A/C with Whisper quiet feature

and multi-directional, louvered-directional

40" LCD HDTV in living area with dual

Samsung 1,000-watt home theatre system Hide-a-bed sofa with air mattress

Halogen recessed lighting package

Thermofoil countertops and clear bathroom vessel sink with high-rise nickel faucet Power bathroom vent with large blades Radius shower with colored ABS surround

Flat-panel door with decorative glass insert Ceiling crown molding in bedroom with LED vibe lighting

60" x 80" deluxe mattress, 312-coil with 2" top-side pad and gas-strut, under-bed storage

Walk-in closet

ceiling vents

(select models)

Bedroom cabinet with 22" LCD HDTV, DVD, satellite, cable jacks

Bedroom wired and framed for second A/C

STANDARD RAMP & CARGO EQUIPMENT

Vacuum-bonded laminated 2" garage floor 7' 10" hinged spring-assist ramp door, 3.000-lb, capacity, 93 3/8" wide opening with anti-slip, non-skid flooring 18"-wide tread plate splash guard Tuff-ply, rubberized garage floor liner

Welded-steel storage in garage floor/full-width heaver tail

Flush floor-mounted tie-down rings anchored to frame, 2,500-lb. capacity each

30" x 72" cargo bay door with LED step light Premium coach/cargo passage door with window (select models)

Closeable and directional air conditioning ducts High-intensity, flush-mounted ramp lights (2) HappiJac electric bed lift

Black retractable screen wall/cargo bay privacy curtain

Patio door with screen (3914)

3 cu. ft. refrigerator (select models)

Washer/dryer prep, located in cargo area

Cargo area vent ports and powered roof vent

OPTIONS

Customer Value Package

Customer Value Package with 15,000-BTU A/C with heat pump

Partial Paint Package

Premium Paint Package Thermal pane safety-glass windows

MOR/ryde pin box

6-point automatic electric leveling system Additional electric patio awning

Party Deck with folding rails and awning

Roll-up carpet in cargo area Slideout awnings

12 cu. ft. flush-mount, double-door refrigerator with high-gloss black inserts (n/a 3210)

24" convection microwave

High-top table and bar stools 26" exterior LCD HDTV

Dyson vacuum Satellite kit

Sirius satellite radio package

Fireplace (3902) Swivel/reclining chair(s)

Dual opposing electric sofas 26" LCD HDTV in cargo area

15.000-BTU 2nd bedroom A/C with black thermostat



THE Jayco family

Lloyd Bontrager created an innovative, easy-to-use lifter system that led to a better fold-down camper. Loaded with more conveniences, he believed his camper would bring families closer together.

Since then, the Jayco family has grown. From our factory to our front office, from our salespeople to our suppliers, our family bond is four decades strong with the support of more than 300 Jayco dealers.

Together, we're helping make new family stories. YOUR FAMILY STORY.

welcome to the Jayco family



Establishing a solid relationship with your local Jayco dealer is a key component in the enjoyment of your new Jayco. By purchasing from a local dealer, you will have a convenient location for sales, parts and service support. We hope you enjoy working with them as much as we do.



Travel worry-free with Jayco's Customer First Roadside Assistance program, yours at no cost during your first year of ownership. This program is offered through Coach-Net, the largest RV emergency road service in the country, and gives you immediate access to dependable roadside assistance and support services with a simple phone call.



Jayco proudly sponsors Tread Lightly!, a nonprofit organization whose mission is to empower generations to enjoy the outdoors responsibly through education and restoration.

Unloaded Vehicle Weight (UVW): Sometimes referred to as "Dry Weight,"
UVW means the typical weight of this trailer as built at the factory. The UVW,
as used in product literature and other promotional materials, does not include
caroo. fresh water, propage, options or dealer-installed accessories.

Gross Vehicle Weight Rating (GWWR): GVWR means the maximum permissible weight of the trailer, including the UVW plus passengers, personal items, all cargo, fluids, options, and dealer-installed accessories. The GVWR is equal to or greater than the sum of the UVW and the CCC.



From RV insurance to extended warranties, JayPlus has it covered. Ask your Jayco dealer about our exclusive JayPlus program today.

Cargo Carrying Capacity (CCC): CCC means the maximum weight of all passengers, personal items, food, fresh water, propane, tools, other cargo and dealer-installed accessories that can be carried by the trailer. CCC is equal to or less than GWVR minus UW. The addition of options will decrease the CCC.

Hitch Weight (HW): The hitch weight, as used in product literature and other promotional materials, does not include cargo, fresh water, propane gas, options or dealer-installed accessories. The addition of these types of items will either add to or subtract from the stated hitch weight.



As a Jayco owner, you can be part of the Jayco Jafari International Travel Club. Ask your dealer about the Jafari "flight" in your area, write Jayco or visit our website.

It is important for your safety and enjoyment that your tow vehicle be adequately sized and equipped to tow and handle the GWWR of the RV you select. Review weights and rating of your tow vehicle and consult a competent advisor for questions or advice. Whether you are new to RVing or a veteran, get a feel for the performance of your tow vehicle before heading out on the roadways. When you tow an RV, you must drive differently than when you drive a single vehicle. Practice hooking up, driving, backing up and braking in a safe environment or seek out professional instruction. Jayco affixes a weight label to each RV which lists weight information for that vehicle. See specifications chart inside.

Jayco, Inc., P.O. Box 460, Middlebury, IN 46540, www.jayco.com @ PVIA

See dealer for further information and prices. All information in this brochure is the latest available at the time of publication approval. Jayco reserves the right to make changes and to discontinue models without notice or obligation. Photos in this brochure may show optional equipment and props for photography purposes. RVs built for sale in Canada may differ to conform to Canadian codes. ©2012 Jayco, Inc. 13-SEIS-PL 0113-20K Printed in U.S.A.